

800-3,000 SCFM | ENERGY SAVING REFRIGERATED DRYERS

# **RSD** Series



# Energy Saver

### Setting The Standard

Many years ago, Gardner Denver set the standard for energy efficient rotary screw air compressors. The goal was to combine the rugged simplicity of the screw compressor with the energy efficiency of the larger tried and true reciprocating compressors. We called the new technology the TurnValve<sup>™</sup> and introduced it with the Electra-Saver® Air Compressors. Now, almost half a century later, the legendary Electra-Saver® is still one of the most energy efficient designs your money can buy for plants with changing air demands. Today, Gardner Denver continues that tradition of providing energy saving solutions to help you increase profits and reduce power costs. Challenges for energy efficiency and dew point stability are answered with a technological breakthrough in energy efficient refrigerated air dryer design. We call this energy saver the RSD Series and it is unlike any energy efficient compressed air dryer technology you have ever seen.

#### TABLE 1

ENERGY CONSUMPTION OF REFRIGERATED DRYER TECHNOLOGIES

REFRIGERATED		AIR LOAD PERCENTAGE							
DRYER TYPE	100%	80%	60%	40%	20%	0%	DEW POINT		
	100%	0.7%	C 40/	450/	20%	0%	Chable		
GD Digital Scroll	100%	83%	64%	45%	28%	9%	Stable		
Non-Cycling*	100%	96%	92%	86%	80%	76%	Stable		
Cycling Thermal Mass*	100%	100%	100%	77%	50%	9%	Un-Stable		
Variable Speed*	100%	83%	64%	50%	50%	50%	Stable		

\* Dryers correctly designed for 38°F dew points

# Air Treatment Systems

Presented with a goal to create a complete energy efficient compressed air treatment system, our engineers conceived and designed the RSD Series. This one package is able to provide you with maximum energy efficiency, clean dry oil-free air and a single set of connections for easy installation.

RSD Series Digital Scroll Refrigerated Air Dryers combine proven elements to your advantage for:

- Dew Point Stability: Unparalleled ISO Quality Class 4-5 dew point stability is maintained under all load conditions up to and including the full capacity rating
- Water & Particulate Removal: Grade B Filtration rated 3 micron is included as standard within our Moisture Separator to ensure 99% efficiency as a minimum
- Oil Removal: Optional, integral Grade E cold coalescing Filtration is available to provide air quality security with oil removal to 0.008 ppm

### The RSD Series Digital Scroll Refrigerated Air Dryers offer

- Dew Point Stability
   38° F from 0-100% of rated flow
- Energy Savings up to 91% power reduction
- Simplicity
   less moving parts for maximum
   reliability



# **Delivering Increased Profits**

### Digital Scroll: Compression Made Simple

There are less moving parts in the entire Digital Scroll refrigeration circuit. The motor shaft/orbiting lower scroll assembly, the upper scroll and a solenoid valve tested to 40 million cycles that loads and unloads the hermetically sealed refrigerant circuit. The RSD Series' patented Digital Scroll compression technology benefits you with:

#### **Radial Compliance**

The ability to automatically adjust the side-to-side movement of the scroll set to accommodate the presence and removal of non-compressible elements such as liquids or solids in the event of abnormal conditions.

#### **Axial Compliance**

Enables the digital load control solenoid to move the upper scroll up-anddown 4/1000 of an inch, to load and unload the refrigeration compressor.

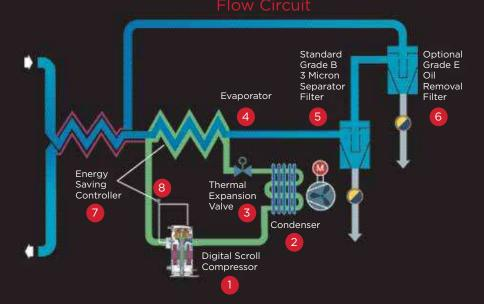
#### **Less Parts**

Means greater reliability. Piston compression requires 9 parts per cylinder. Digital Scroll compression is accomplished with only two parts; the upper and lower scroll set.



# Refrigeration Circuit: Simple, Original Cooling

The beauty of the Digital Scroll refrigeration circuit is in its simplicity. Environmentally friendly low-pressure R-404a refrigerant gas is pressurized in the Digital Scroll Compressor (1). Once compressed into a high-pressure gas, it then flows through the condenser (2) and changes to a cold 35° F liquid. The thermal expansion valve (3) precisely meters the cold liquid refrigerant into the evaporator (4) where the work is done. Hot, saturated compressed air enters the evaporator at the end opposite the incoming liquid refrigerant. The compressed air is chilled as they cross paths. Water is condensed out of the cold exiting air and is efficiently removed in the Separator/ Filter (5). When ordered, the Grade E cold coalescing filter (6) removes oil droplets and aerosols to 0.008 ppm. The warm refrigerant is now a gas and returns to the Digital Scroll Compressor to continue the process.



While the compressor continues to run, the Energy Saving Controller (7) automatically energizes and de-energizes the solenoid valve (8) to load and unload the compressor. This precisely controls the flow of the refrigeration circuit to exactly match your load conditions. We maintain a stable 38° F pressure dew point, and provide you with maximum energy savings.

# State-of-the-Art Instrumentation

### ESC Controller

The RSD Series' Energy Saving Controller (ESC) combines advanced electronics with globally recognized symbolism for simple at-a-glance operational security that includes an RS-232 communications interface port.

Premium Warranty

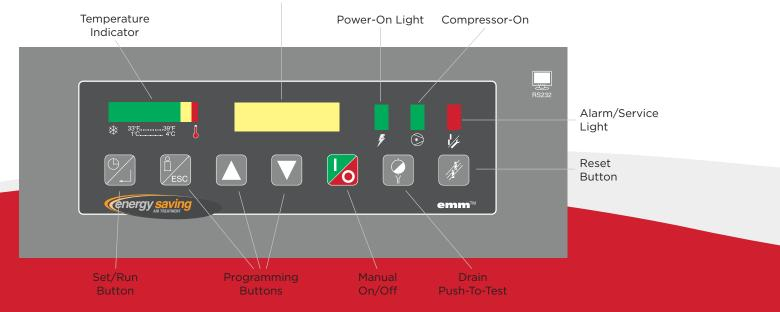
2 Years—Standard 3 Years—Extended 5 Years—Total

Parts and labor included. Contact your local distributor for more details.

### ESC Controls Benefit You With

- Operating Mode: Digital Scroll mode automatically adjusts to your load. Scheduler mode lets you profit during anticipated shutdowns and restarts (i.e. 2 shift operation, weekends off) with no time lag. Not having to cool down thermal mass storage allows instantaneous savings and your workdays to coexist.
- Auto-Restart: this is one piece of equipment you won't have to worry about restarting after a power glitch. Programming stays in memory, too.
- Emergency Shutdown: panel mounted emergency shutdown button on front panel.
- Dew Point Indicator: graduated hi-visibility LEDs display drying process temperature status to confirm you're getting what you paid for.
- Text Display: vacuum fluorescent text display emits current time, operating mode, hours to service, total operating hours, active faults instantaneous load and cumulative energy savings. Genuine standard text formats include English, Spanish, German, French and Italian. Nine other languages are available to best serve your needs.
- Remote Monitoring: RS-232 communication port is standard equipment to allow you to keep track of unmanned equipment in remote installations.

Readouts for: Current time, total operating hours, operating status, hours to service, active faults, instantaneous load and cumulative energy savings.



# Premium Design Features

### Digital Scroll Refrigeration Compressor

- Rugged digital scroll compression improves efficiency, durability and reliability and lowers decibel sound levels.
- Simple reliable operation results from having only two parts, a fixed upper scroll and an orbiting lower scroll.
- Long-life Scroll-set compression sealing surfaces are impregnated to wear-in and improve with time.
- Radial compliance controls the operation of the orbiting scroll set. Axial compliance controls the energy savings. Combined they excel at tolerating abnormal conditions like liquid slugs and solids.

# Platform/Chassis

- Connections: compressed air inlet/outlet portals are located through the roof for easy access to interior.
- Cooling air flow: enters one side and exhausts out the top for better ventilation and noise reduction.
- Lift out panels replace the hinged filter access doors for better access to interior.

# Exclusive Heat Exchanger Design

- Energy efficiency is maximized through the design of our exclusive plate type heat exchangers. Crafted from premium grade 316 stainless steel.
- No Prefiltration is required due to large bore, smooth channels that eliminate places for dirt, rust, and scale to accumulate. Less pressure drop saves you more energy.

### Integrated Separator/Filter

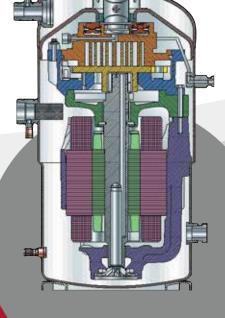
- Grade B filter/separator efficiently removes solids and liquids.
- Remove solids down to 3 microns.
- Remove oil down to 5 ppm.

# Optional Integrated High-Efficiency Oil Removal Filter

- Optional Grade E cold coalescer efficiently removes fine solids and oil aerosols.
- Remove solids down to 0.01 micron.
- Remove oil aerosols in the air down to 0.008 ppm.

### Dedicated Zero-Air-Loss Demand Drains

- Electronic energy saving demand drain is standard on Separator/Filter.
- Secondary drain is standard with optional Grade E Cold Coalescer.
- Maximum reliability from large orifice and proven level sensor.
- Intelligent electronics control cycling frequency and discharge duration.

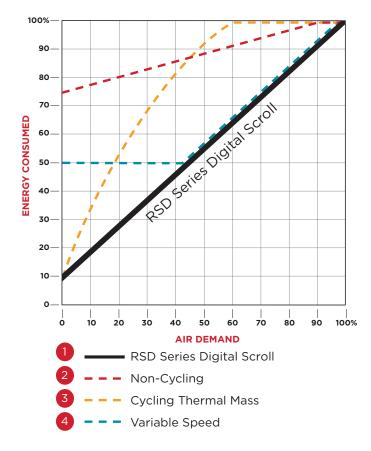


# Precise Energy Savings

#### Dew Point Stability & Energy Efficiency

For decades, compressed air drying technologies have forced you to choose between pressure dew point stability and energy efficiency. Why? Because until the RSD Series was invented, it was virtually impossible to deliver both at the same time! Dew point stability relies on prompt responses of cooling-energy to the changes in heat load generated by swings in ambient conditions and compressed air flow. Energy savings result from interpreting those very same changes and then controlling the response of the refrigeration compressor.

Advanced Digital Scroll cooling technology holds your dew point steady and starts saving you money the minute you turn it on. Digital Scroll compression uses environmentally friendly R-404a refrigerant and consumes less energy. You benefit with a steady ISO Air Quality Class 4-5 pressure dew point that matches your plant air demand to the second and your drying costs to the penny.



#### Compare Energy Savings

#### **Compare Technologies**

#### **Digital Scroll**

Digital Scroll technology holds a steady dew point while it examines the actual heat load to know precisely when to start and stop the flow of the refrigerant. Maintaining constant motor speed and winding temperature ensures maximum motor lubrication and service life. Revolutionary design matches energy consumption to work load to achieve up to 91% energy savings while in operation. Scheduler mode totally eliminates all intermittent energy consumption during non-working hours without compromising dew point stability when work begins anew.

#### 2 Hot Gas Bypass Valves (HGBV)

"Non-cycling" systems use a HGBV and run continuously to control the flow of the refrigerant and maintain a stable dew point. Energy consumption remains fairly constant regardless of air demands. Ideal for a stable pressure dew point at full load conditions.

#### **3** Thermal Mass Storage

Cycling systems normally use a volume of a chemical called Proplylene Glycol or Sand to store cooling energy so the refrigeration compressor can be stopped and started. Energy is saved while the compressor is off. Start/stop temperature differential set points may produce an unsteady dew point. Dew point spikes can allow up to 120% more water vapor to remain than when maintaining a steady 38° F pressure dew point.

4 Variable Frequency/Speed Drive (VFD or VSD) Motor speed is controlled by electronics that manufacture variable AC power. Energy savings maximizes at 50% of speed. Limiting motor speed reductions to 50% minimizes upper motor bearing lubrication losses that increase as compressor speed is reduced. HGBV is included to control dew point when operating below 50% of rated capacity.



# Energy Savings: The Bottom Line

### System Pressure Savings

RSD Series Dryers start saving you money before you even turn them on. Your first line of savings results from being able to reduce your system pressure. Pressure savings result from our exclusive heat exchanger design that doesn't need a prefilter. You save by not having to purchase and install a prefilter or pay for the costly pressure drop associated with it. This feature alone saves you 2–5% of the rated brake horsepower of your air compressor.

#### RSD SERIES ANNUAL SAVINGS\*

AIR FLOW SCFM	AIR COMPRESSOR MOTOR KW	4 PSI SAVED (2% POWER)	10 PSI SAVED (5% POWER)
800	119.4	\$2,028	\$5,071
1000	149.2	\$2,536	\$6,339
1250	186.5	\$3,169	\$7,924
1500	223.8	\$3,803	\$9,508
1750	261.1	\$4,437	\$11,093
2000	298.4	\$5,071	\$12,678
2500	373.0	\$6,339	\$15,847
3000	447.6	\$7,607	\$19,017

\* Based on 5 scfm/HP, \$.097/kWh, 8760 hours. Typical prefilter pressure drop is 4 psi. Maximum recommended differential pressure is 10 psi.

#### **Productivity Savings**

Manufacturing productivity averages 81% of available time per shift. The remaining 19% of working hours is comprised of coffee breaks, lunch breaks and shift changes. Air demands may drop sharply due to curtailed usage during those periods. The RSD Series' unrivaled efficiency will match those demand changes and shift the savings to your bottom line.

It is common to have large surges in plant air demand that challenge system capacity for a brief period. This gives you the illusion that you are running your compressors at full capacity. However, many air system audits find continuous changes in demand with 75% of capacity representing a typical average load for first shift operation. Lighter loads on second shift may reduce air demand to less than one-half of capacity, and even less on third shift. Rely on the RSD Series to automatically maximize your bottom line energy savings.

#### RSD SERIES—ANNUAL SAVINGS ESTIMATOR

				YOUR SAVINGS		
Step 1: Determine Maximum Air Demand	Step 1: Determine Maximum Air Demand				scfm	
Step 2: List Average Air Demands	Step 2: List Average Air Demands         1st shift		100% load		0-100%	
	2nd shift	750	75% load		0-100%	
	3rd shift	500	50% load		0-100%	
Break periods, sh	Break periods, shift changes				Time Constant	
Step 3: Totalize Shift Values		244	Total		Total	
Divide by Number of entries		4	4 Entries		# of Entries	
Attain Average Load Profile Perce	entage	61	61% Load Avg.		Percent of load	
Step 4: Insert "No Prefilter" savings from	\$2,536	4 psi Saved		psi Saved		
Add Closest Dollar Savings From Table be	low	\$1,603	75% Load		% of Load	
Conservative Annual Savings Estimate		\$4,139	Model RSD1000		RSD Model	

#### RSD SERIES ENERGY SAVINGS PER YEAR BY MODEL

AVERAGE AIR FLOW %	ENERGY CONSUMPTION %	800	1000	1250	1500	1750	2000	2500	3000
100%	100%								
75	78	\$1,275	\$1,603	\$1,210	\$261	\$1,072	\$803	\$1,065	\$1,408
50	54	\$1,907	\$2,280	\$2,189	\$1,691	\$2,728	\$2,704	\$3,330	\$4,372
25	33	\$2,426	\$2,835	\$3,002	\$2,893	\$4,112	\$4,298	\$5,226	\$6,855
0	9	\$3,058	\$3,512	\$3,981	\$4,332	\$5,768	\$6,200	\$7,491	\$9,800

\* Savings vs. typical non-cycling designs at \$.097 per kWh

#### RSD SERIES SPECIFICATIONS

MODEL	RATED FLOW SCFM (1)	VOLTAGES V/PH/HZ	POWER KW (2)	CONNECTION IN (3)	DIMENSIONS IN				WT. LBS		P WITH INTEG ANDARD FIL SERIES DE B	0.008 PPM 0	TION PTIONAL IL FIL SERIES DE E
					н	W	D		PSIG	BAR	PSIG	BAR	
RSD800	800		4.28	3 NPT	85	40	52	1615	2.4	0.17	5.2	0.30	
RSD1000	1000		4.68	3 NPT	85	40	52	1650	3.4	0.23	6.9	0.48	
RSD1250	1250	208-230/	6.34	4 ANSI Flg	85	48	52	1770	3.6	0.25	8.0	0.55	
RSD1500	1500	3/60 460/3/60	8.68	4 ANSI Flg	85	48	52	1890	4.7	0.32	10.0	0.69	
RSD1750	1750	380-420/ 3/50	10.35	6 ANSI Flg	85	54	56	2110	3.4	0.23	6.5	0.45	
RSD2000	2000	575/3/60	11.72	6 ANSI Flg	85	54	56	2205	4.4	0.30	7.9	0.54	
RSD2500	2500		14.00	6 ANSI Flg	85	54	56	2248	3.5	0.24	7.9	0.54	
RSD3000	3000		18.33	6 ANSI Flg	85	54	56	2488	5.0	0.34	10.3	0.71	

#### **RSD Series Specifications - Notes:**

0


- a. All models utilize R404a refrigerant with Digital Scroll compressors.
- b. All models utilize a standard electric demand drain.
- c. Second electric demand drain is standard when optional integrated Grade E oil removal filter is selected.
- d. Maximum Operating Pressure 232 psig (14 bar), Maximum inlet temperature: 120° F (49° C).
- (1) Rated Flow Capacity Conditions for rating dryers are in accordance with CAGI (Compressed Air and Gas Institute) Standard ADF100 working conditions: inlet air at 100 psig (7 bar) and 100° F

(38° C) saturated, ambient air at 100° F (38° C), operating on 60 Hz power supply. At rated conditions, outlet pressure dew point meets ISO Quality 8573.1 Class 4-5.

(2) At 35° F (2° C) evaporator and 100° F (38° C) ambient.

(3) BSP connections and DIN flanges available.

(4) All models are UL/CSA certified.



# **TABLE 1**CORRECTION FACTORS (MULTIPLIERS)FOR INLET AIR TEMPERATURE AND PRESSURE

INLET	INLET TEMPERATURE								
PRES- SURE PSIG	80° F (27° C)	90° F (32° C)	100° F (38° C)	110° F (43° C)	120° F (49° C)	130° F (54° C)			
50	1.35	1.05	0.84	0.69	0.56	0.44			
80	1.50	1.17	0.95	0.79	0.66	0.52			
100	1.55	1.23	1.00	0.82	0.70	0.56			
125	1.63	1.31	1.07	0.91	0.74	0.61			
150	1.70	1.37	1.13	0.95	0.80	0.64			
175	1.75	1.42	1.18	0.99	0.84	0.66			
200	1.80	1.47	1.22	1.03	0.89	0.68			

# **TABLE 2** CORRECTION FACTORS FOR AMBIENTTEMPERATURE\*

AMBIENT	80° F	90° F	100° F	110° F
TEMPERATURE	(27° C)	(32° C)	(38° C)	(43° C)
Multiplier	1.12	1.06	1.00	0.94

\*Air-cooled models only. For water-cooled use a 1.15 multiplier if cooling water is less than 95° F (35° C)

#### Table 1 - Notes:

To adjust dryer capacity for conditions other than rated, use Correction Factors (multipliers) from Tables 1, 2 and 3.

Example: What is the capacity of a 1,000 scfm model when the compressed air at the inlet to the dryer is 150 psig and 100° F (38° C), and the ambient temperature is  $90^{\circ}$  F (32° C)?

Answer: 2,000 scfm (rated flow from Specifications Table) x 1.08 (correction factor for inlet temperature and pressure from Table 1) x 1.06 (correction factor for ambient temperature from Table 2) = 2,290 scfm



# Maximize Energy Savings with the RSD Series from Gardner Denver

# The leader in every market we serve by continuously improving all business processes with a focus on innovation and velocity



#### Gardner Denver, Inc.

1800 Gardner Expressway Quincy, IL 62305 866-440-6241 www.gardnerdenver.com/gdproducts

©2018 Gardner Denver, Inc. Printed in U.S.A. GA-RSD-100 6th Ed. 3/18



